

Multilayer Ceramic Chip Capacitors

CGA6P3X7S1H106M250AE



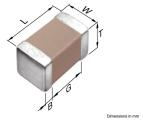






TDK item description CGA6P3X7S1H106MT***S

Applications	Automotive Grade	
Feature	Soft Termination AEC-Q200 AEC-Q200	
Series	CGA6(3225) [EIA 1210]	
Status	Production	



Size	
Length(L)	3.20mm +0.50,-0.40mm
Width(W)	2.50mm ±0.30mm
Thickness(T)	2.50mm ±0.30mm
Terminal Width(B)	0.20mm Min.
Terminal Spacing(G)	
Recommended Land Pattern (PA)	2.00mm to 2.40mm
Recommended Land Pattern (PB)	1.00mm to 1.20mm
Recommended Land Pattern (PC)	1.90mm to 2.50mm

Electrical Characteristics		
Capacitance	10μF ±20%	
Rated Voltage	50VDC	
Temperature Characteristic	X7S(±22%)	
Dissipation Factor (Max.)	5%	
Insulation Resistance (Min.)	50ΜΩ	

Other	
Soldering Method	Reflow
AEC-Q200	Yes
Packing	Blister (Plastic)Taping [180mm Reel]
Package Quantity	1000pcs

[!] Images are for reference only and show exemplary products.

[!] This PDF document was created based on the data listed on the TDK Corporation website.

[!] All specifications are subject to change without notice.

CGA6P3X7S1H106M250AE

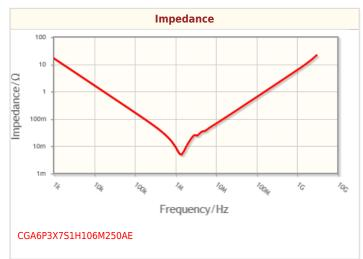


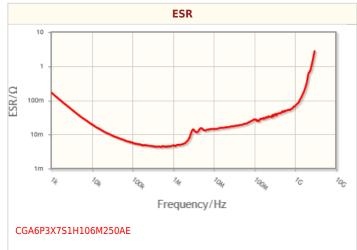


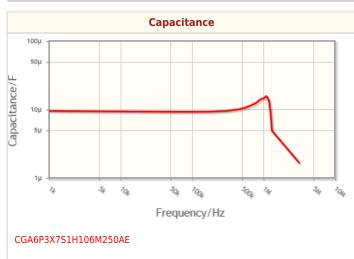


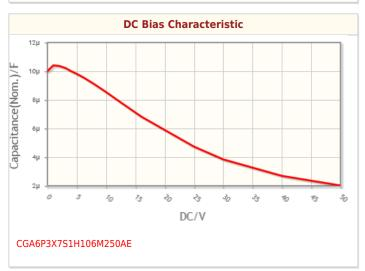


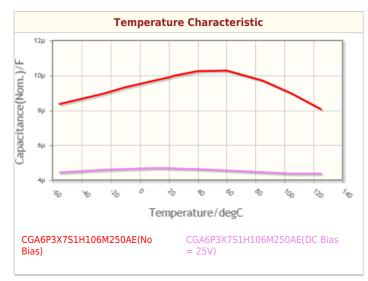
Characteristic Graphs(This is reference data, and does not guarantee the products characteristics.)

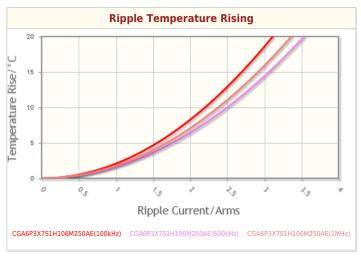












[!] Images are for reference only and show exemplary products.

[!] This PDF document was created based on the data listed on the TDK Corporation website.

[!] All specifications are subject to change without notice.

CGA6P3X7S1H106M250AE

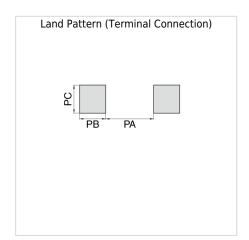








Associated Images



[!] Images are for reference only and show exemplary products. ! This PDF document was created based on the data listed on the TDK Corporation website.

[!] All specifications are subject to change without notice.